





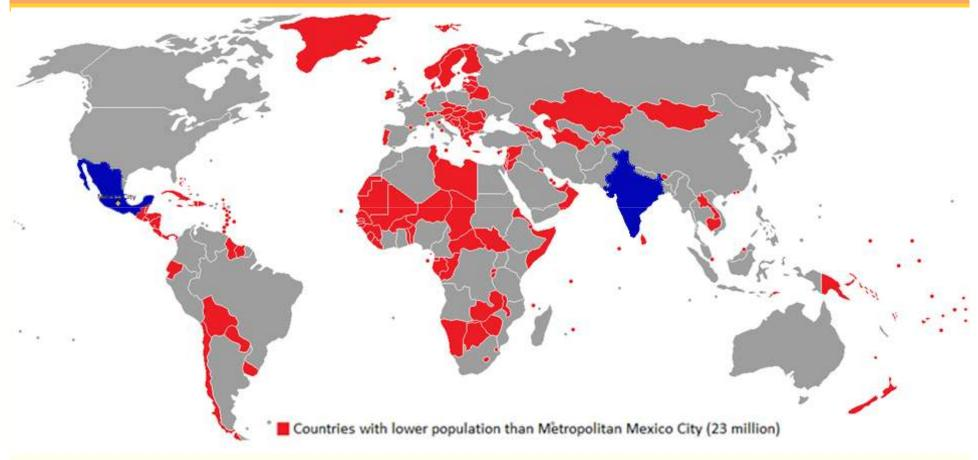


Lessons learned in Mexico City during the implementation of Non-Motorized and **Green Urban Mobility agendas**

> Urb. Jonathan Gonzalez Ministry of mobility of Mexico City



How populated is Mexico City?



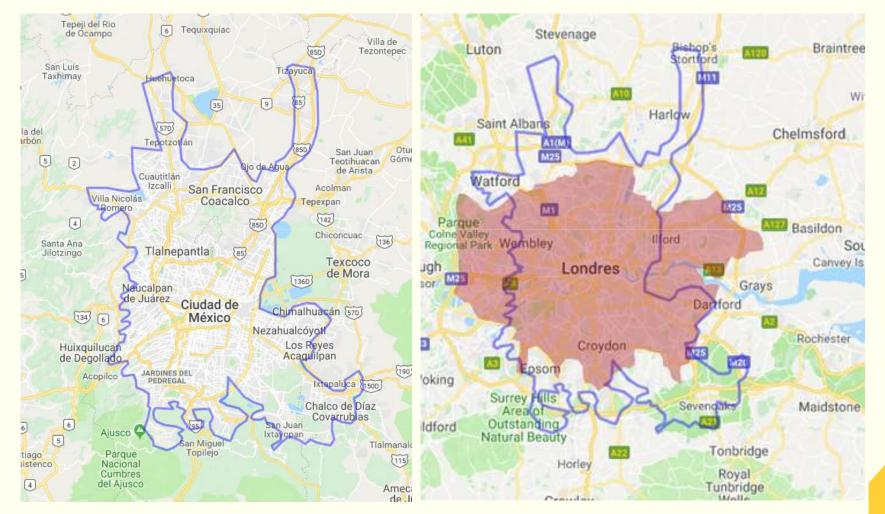
Mexico City Metropolitan: 22 million

n Mobility India ce & Expo **2018** New Delhi: 46 million Mumbai: 20.8 million Nagpur: 2.4 million





How big is it?





Mexico City

Greater London



How big is it?





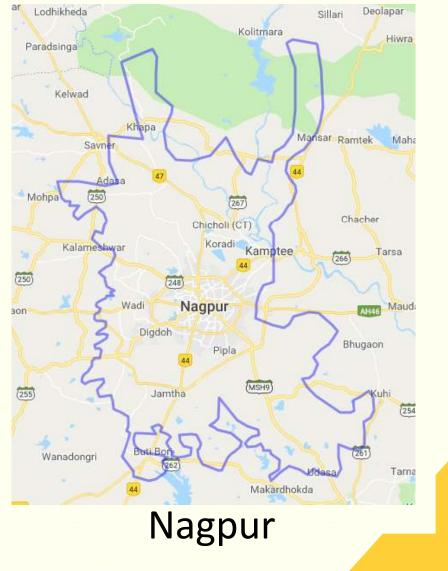


Mexico City



How big is it?







Mexico City



WHAT HAVE WE LEARNED?



We have a strong cyclist/pedestrian community







Specialized and empowered civic society





New Traffic Regulations / Mobility Law

Government + NGOs + Expert



New Road Safety / Mobility master plan

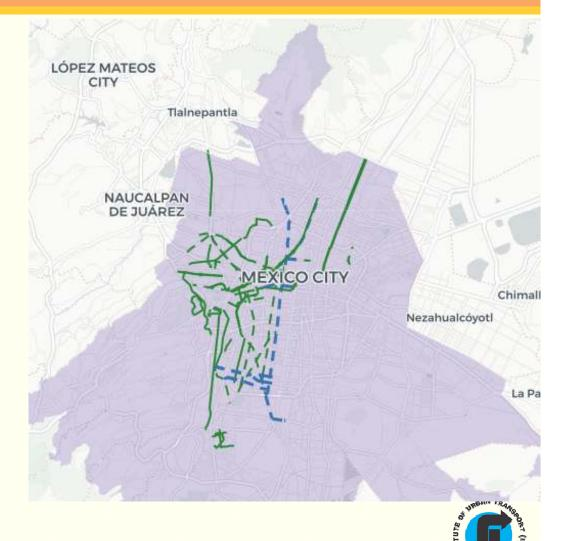
Government + NGOs + Expert advices



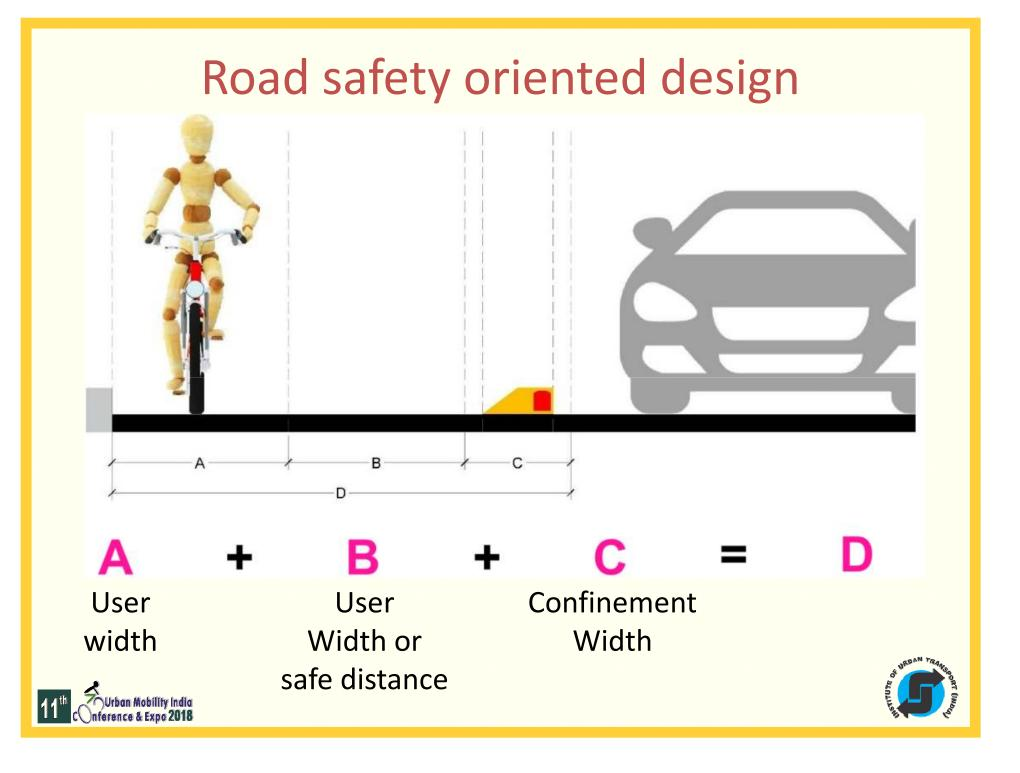


We have cyclist infrastructure (Resilient and secure)

- Cycleways: (163 km)
 - 113 km builded
 - 50 km projected
- Shared lane with bus: (37 km)
 - 17 km builded
 - 20 km projected
- Shared with pedestrians:
 - 3.5 km builded







Bet for technology

- Using mapping platforms to generate official information
- Open information to create public interest and specialization



Google Maps



Bing maps



OpenStreetMap The Free Wiki World Map



Promote Non-Motorized and electric mobility



Electric motor scooters

Electric scooters

Electric

dockless

bike



Public charging stations

> Public bike systems









Mobility is like a pie

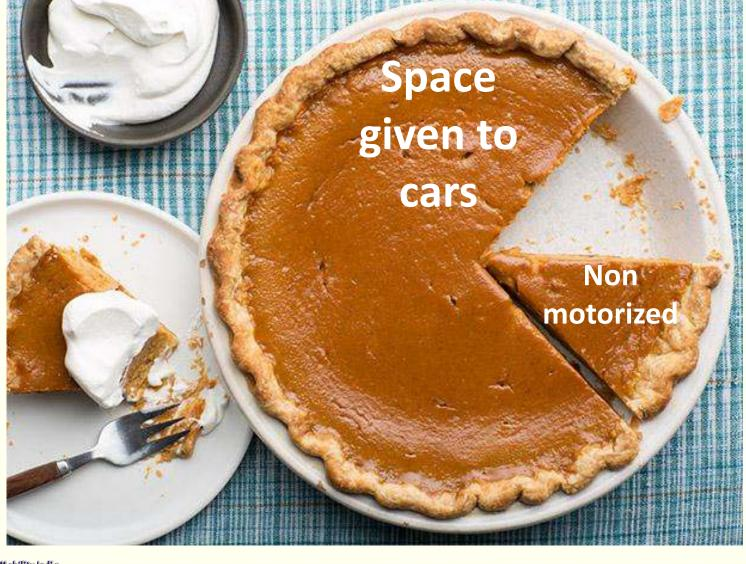
















Space given to

cars

Non motorized

Public transport vehicles



Per 440





Public space Non motorized

Public transport vehicles



Per 440











Thank you

Urb. Jonathan Gonzalez Ministry of mobility of Mexico City jonathan.semovi@gmail.com @saberlegion

